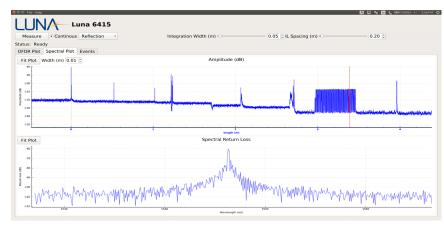
Luna 6415 Lightwave Component Analyzer

LUN

The Luna 6415 is a fast and simple-to-use analyzer for passive optical components and modules. The Luna 6415 measures and analyzes the Insertion Loss (IL) and Return Loss (RL) distribution, as well as length, working in either reflection or transmission.

The Luna 6415 utilizes optical frequency domain reflectometry (OFDR) technology to measure backscattered or transmitted light as a function of distance. Extremely high sensitivity and sampling resolution ($20 \mu m$) make the Luna 6415 an ideal testing tool for photonic integrated circuits (PICs) and silicon photonics. The Luna 6415 reduces the cost and complexity of test while increasing throughput by measuring RL, IL and length in reflection or transmission with a single instrument.



Measuring in reflection mode, the Luna 6415 measures return loss versus length. The bottom plot shows the spectral content of the identified reflection event (grating).

High-Speed and High-Resolution OFDR Measurements for Manufacturing Test

KEY FEATURES

• Return loss (RL) and insertion loss (IL) analysis

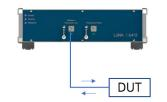
LUNA-16415

- •Trace distributed RL over length of optical path
- Spectral analysis of RL and IL
- Detect and precisely locate reflective events and measure path length
- Speed, resolution and accuracy for optimizing production test
 20 µm sampling resolution
 - 20 m measurement range
 - 6 Hz scan/acquisition rate

APPLICATIONS

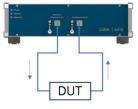
- Spatial RL testing
- Automated IL test and analysis
- Skew measurement with subpicosecond resolution
- PLCs, waveguide devices, AWGs, ROADMs, etc.
- Couplers, switches, beam splitters

Reflection Measurements



- Reflectivity, RL versus length
- Event loss measurement (RL, IL)
- RL spectral amplitude analysis
- Event length measurement

Transmission Measurements



Total Insertion Loss (IL)

- Spectral amplitude response
- Total path length

PERFORMANCE

PARAMETER		SPECIFICATION	UNITS
Measurement			
Sampling resolution (two-point) ¹		20	μm
Time-of-flight delay accuracy ²		± 0.0034	%
Maximum device length	Reflection	20	m
	Transmission	40	m
Wavelength range		40	nm
Wavelength accuracy ²		1.5	pm
Center wavelength		1546.69	nm
Measurement rate		6	Hz
Maximum optical power		5	mW
Return Loss Characteristics	(Reflection Mode)		
RL dynamic range ³		70	dB
Total range⁴		0 to -130	dB
Sensitivity ⁴		-135	dB
Resolution⁵		± 0.1	dB
Accuracy ⁵		± 0.5	dB
Insertion Loss Characteristic	cs (Reflection/Trans	mission)	
IL dynamic range, in transmission mode		70	dB
IL dynamic range, in reflection mode ⁶		15	dB
Resolution ⁷		± 0.1	dB
Accuracy ⁷		± 0.2	dB
Physical			
Optical connector type		FC/APC	-
Operating power (max)		50	W
Weight (controller not included)		13 (6)	lb (kg)

ORDERING

Product #

Luna 6415

Includes

Luna 6415 mainframe for C band, application software, instrument controller (workstation-class laptop) and accessory kit.

NOTES

1. Distance between two sample points along the length axis in SMF-28.

- 2. Accuracy guaranteed via internal NIST-traceable HCN gas cell.
- 3. Range between strongest reflection greater than -60 dB and noise floor.
- 4. Noise floor return loss at half of maximum length.
- 5. Measured with 1 cm integration width.
- 6. Two way loss before backscatter reaches noise floor and IL measurements are no longer possible.
- 7. Measured with 10 cm integration width.



Description

Lightwave

Component Analyzer

POLYTEC GmbH Tel: +49 (72 43) 604 174 0 Polytec-Platz 1 - 7 Fax: +49 (72 43) 6 99 44

D -76337 Waldbronn E-Mail: ot@polytec.de